# STUDY OF THE <sup>3</sup>He $-\eta$ SYSTEM IN d - p COLLISIONS AT COSY-11<sup>1</sup>

J. Smyrski<sup>2a</sup>, H.-H. Adam<sup>b</sup>, A. Budzanowski<sup>c</sup>, E. Czerwiński<sup>a</sup>, R. Czyżykiewicz<sup>a,d</sup>,
D. Gil<sup>a</sup>, D. Grzonka<sup>d</sup>, A. Heczko<sup>a</sup>, M. Janusz<sup>a</sup>, L. Jarczyk<sup>a</sup>, B. Kamys<sup>a</sup>, A. Khoukaz<sup>b</sup>,
K. Kilian<sup>d</sup>, P. Klaja<sup>a</sup>, J. Majewski<sup>a,d</sup>, P. Moskal<sup>a,d</sup>, W. Oelert<sup>d</sup>, C. Piskor-Ignatowicz<sup>a</sup>,
J. Przerwa<sup>a</sup>, J. Ritman<sup>d</sup>, T. Rożek<sup>d,e</sup>, R. Santo<sup>b</sup>, T. Sefzick<sup>d</sup>, M. Siemaszko<sup>e</sup>,
A. Täschner<sup>b</sup>, P. Winter<sup>d</sup>, M. Wolke<sup>d</sup>, P. Wüstner<sup>f</sup>, Z. Zhang<sup>d</sup>, W. Zipper<sup>e</sup>
<sup>a</sup>M. Smoluchowski Institute of Physics, Jagellonian University, 30-059 Cracow, Poland
<sup>b</sup>Institut für Kernphysik, Westfälische Wilhelms-Universität, D-48149 Münster, Germany
<sup>c</sup>Institute of Nuclear Physics, Pl-31-342 Cracow, Poland
<sup>d</sup>IKP, Forschungszentrum Jülich, D-52425 Jülich, Germany
<sup>e</sup>Institute of Physics, University of Silesia, PL-40-007 Katowice, Poland
<sup>f</sup>ZEL, Forschungszentrum Jülich, D-52425 Jülich, Germany

We present preliminary results from  $dp \rightarrow {}^{3}\text{He} X$ ,  $(X = \pi^{0}, \eta)$  measurements near the  $\eta$  production threshold. The data were taken during a slow ramping of the COSY internal deuteron beam scattered on a proton target. The  ${}^{3}\text{He}$  ejectiles were registered with the COSY-11 detection setup. The ongoing data analysis should deliver high precision data for the  $dp \rightarrow {}^{3}\text{He} \eta$  total and differential cross sections for the excess energies in the range from threshold up to 9 MeV. The preliminary excitation function for the reaction  $dp \rightarrow {}^{3}\text{He} \pi^{0}$  does not show any structure which could originate from the decay of  ${}^{3}\text{He} - \eta$  bound state. We present also a threshold excitation curve for the  $dp \rightarrow {}^{3}\text{He} X$  channel. Contrary to corresponding results from SATURNE we see no cusp in the vicinity of the  $\eta$  threshold.

PACS: 13.75.Cs, 14.40.-n, 25.45.-z

### 1 Introduction

One of the basic questions of the  $\eta$  meson physics concerns existence of  $\eta$ -nucleus bound states postulated by Haider and Liu [1]. Observation of such states would be very interesting for its own but also for studies of  $\eta N$  interaction and for investigation of  $N^*(1535)$  properties in nuclear matter. In particular, it could shed a new light on the possible restoration of chiral symmetry in nuclear matter at normal densities [2, 3]. Liu and Haider [4] claimed that binding of the  $\eta$ and a nucleus should be possible for A > 10. Later works indicate that this could happen even in the <sup>3</sup>He –  $\eta$  system [5–7]. Study of the <sup>3</sup>He –  $\eta$  bound state is of special interest since it

0323-0465/06 © Institute of Physics, SAS, Bratislava, Slovakia

213

<sup>&</sup>lt;sup>1</sup>Presented at the Workshop on Production and Decay of  $\eta$  and  $\eta'$  Mesons (ETA05), Cracow, 15–18 September 2005. <sup>2</sup>E-mail address: smyrski@if.uj.edu.pl

can be described using the Faddeev-Yakubovsky theory [8]. Recent data from MAMI show some indications for photoproduction of  $\eta$ -mesic <sup>3</sup>He and its decay to the  $\pi^0 pX$  channel [9]. However, the data do not allow for an unambiguous conclusion whether the observed enhancement is due to the virtual or bound state [10].

For studies of the  ${}^{3}\text{He} - \eta$  interaction the d + p collisions are very well suited due to the relatively high cross sections for the  $dp \rightarrow {}^{3}\text{He} \eta$  reaction and due to much better beam momentum definition compared to the  $\gamma^{3}\text{He} \rightarrow {}^{3}\text{He} \eta$  and  $\pi^{+} {}^{3}\text{H} \rightarrow {}^{3}\text{He} \eta$  measurements. Of interest are experiments both above and below the  $\eta$  production threshold. In the first case low energy  ${}^{3}\text{He} - \eta$  scattering parameters can be determined on the basis of the FSI effects [11]. Recently Sibirtsev et al. [12] revised our knowledge of the  ${}^{3}\text{He} - \eta$  scattering length via a systematic study of the available experimental data on the  $dp \rightarrow {}^{3}\text{He} \eta$  reaction [13–17]. The authors pointed out several discrepancies between various experiments. They suggest to perform measurements of angular distributions at the excess energy of around Q = 6 MeV in order to examine if the reaction is still dominated by the s-wave. They also point out usefulness of measurements very close to threshold for putting a more stringent constrains on the imaginary part of the scattering length. In the present experiment we measured the  $dp \rightarrow {}^{3}\text{He} \eta$  reaction from threshold up to Q = 9 MeV. The experiment and partial results of the ongoing data analysis are presented in the next chapter.

In measurements below threshold one can search for resonance like structures in excitation curves originating from decays of  ${}^{3}\text{He} - \eta$  bound state in various possible reaction channels like  $dp \rightarrow {}^{3}\text{He} \pi^{0}, {}^{3}\text{H}\pi^{+}, dp, dp\pi^{0}, ppp\pi^{-}$ . In our measurements we registered these channels and preliminary results for the  $dp \rightarrow {}^{3}\text{He} \pi^{0}$  reaction are presented in chapter 3.

An interesting issue which we also studied in the present experiment is the cusp effect in the threshold excitation curve for the  $dp \rightarrow {}^{3}\text{He}X$  process observed at SATURNE [18]. Corresponding results are presented in chapter 4.

# 2 The experimental method

The experiment was performed with the internal deuteron beam of the COSY-Jülich accelerator [19] scattered on a proton target of the cluster jet type [20] and the COSY-11 facility [21,22] detecting the charged reaction products. The choice of the deuteron beam was dictated by the fact that the COSY-11 detection acceptance for measurements with deuteron beam scattered on a proton target  $(dp \rightarrow {}^{3}\text{He}\,\eta \text{ experiment})$  is by about a factor of four higher compared to the acceptance for measurement with proton beam scattered on a deuteron target  $(pd \rightarrow {}^{3}\text{He}\eta \text{ ex-}$ periment). The momentum of the deuteron beam was varied continuously within each cycle from 3.095 GeV/c to 3.180 GeV/c, crossing the threshold for the  $dp \rightarrow {}^{3}$ He  $\eta$  reaction at 3.141 GeV/c. The corresponding variation of the excess energies for the  $dp \rightarrow {}^{3}\text{He} \eta$  reaction lies in the range from -10 MeV to 9 MeV. The accuracy of absolute beam momenta was about 3 MeV/c and the corresponding uncertainty of the excess energy is 0.7 MeV. The momentum profile of the deuteron beam determined on the basis of the monitored frequency spectrum of the COSY accelerator had a total width of 1.7 MeV/c. The corresponding smearing of the excess energy Qfor the  $dp \rightarrow {}^{3}\text{He}\eta$  reaction is equal to 0.4 MeV. We expect that it should be possible to determine the lowest  $dp \rightarrow {}^{3}\text{He}\eta$  data point at an excess energy equal roughly to half of this value (Q = 0.2 MeV).

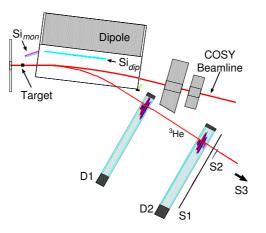


Fig. 1. Schematic view of the COSY-11 detection system [21].

The data taking during the ramping phase of the beam was already successfully conducted using the COSY-11 facility [23, 24]. Application of this technique allows for the reduction of most of the systematic errors associated with relative normalization of points measured at different beam momenta and appearing in the case when the beam is set up for each point separately. As the most serious source of systematic errors we consider displacement of the beam position at the target correlated with variation of the beam momentum. Therefore, we monitored the beam position in the horizontal direction using measurements of p - p quasi elastic scattering and applying methods described in reference [25]. In the vertical plane we used the reconstruction of the reaction vertices by tracing particle trajectories in the magnetic field of the COSY-11 dipole magnet.

A schematic view of the experiment is shown in Fig. 1. The <sup>3</sup>He ejectiles were momentum analyzed in the COSY-11 dipole magnet and their trajectories were registered in two drift chambers D1 and D2. For particle identification, the time of flight on a path of 9 m between the start scintillation hodoscope S1 and the stop hodoscope S3 was measured.

In the missing mass spectrum determined as a function of the beam momentum (see Fig. 2) clear signals from the  $\eta$  meson production as well as from the single  $\pi^0$  production are visible. The background under the  $\eta$  peak can be very well reproduced and subtracted on the basis of measurements below threshold prescaled according to the monitored luminosity and the kinematical limit for the missing mass. The ongoing data analysis indicates that the collected data will allow to determine the total and differential cross sections for the  $dp \rightarrow {}^{3}\text{He}\eta$  reaction with a high statistical accuracy on the level of 1%.

During the experiment, the luminosity was monitored using coincident measurement of the elastic d - p scattering as well as of the p - p and  $pp \rightarrow d\pi^+$  quasi-free scattering with the forward scattered particles registered in the drift chambers and the recoil particles measured with the silicon strip detectors. The corresponding correlations observed between the forward and recoil angles are shown in Fig. 3.

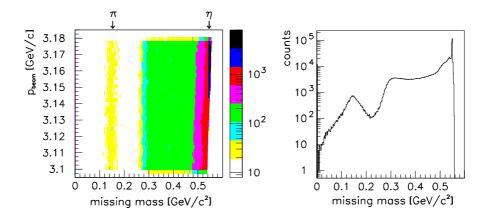


Fig. 2. Left plot: missing mass (x-axis) as a function of beam momentum (y-axis). Right plot: missing mass distribution obtained as a projection of the left plot on the missing mass axis.

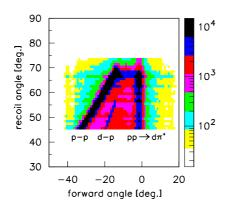


Fig. 3. Correlation between the forward and recoil scattering angle. Clear signals from proton-proton quasi-elastic scattering, deuteron-proton elastic scattering and  $pp \rightarrow d\pi^+$  quasi-free process are visible.

# **3** Pion production at the eta threshold

For a search of a resonance-like structure originating from decays of  ${}^{3}\text{He} - \eta$  bound state in the  $dp \rightarrow {}^{3}\text{He}\pi^{0}$  channel we concentrate on angular range of pions covering the forward angles in the dp center-of-mass (CM) system ( $\Theta_{d-\pi}^{CM} < 90^{\circ}$ ). This choice is dictated by the fact that the  $dp \rightarrow {}^{3}\text{He}\pi^{0}$  cross section is up to two orders of magnitude smaller in this range than at the backward angles [26]. One can expect that due to the multiple rescattering of the  $\eta$  meson off nucleons, the  $\eta$ -nucleus "forgets" the orientation of the beam momentum and, therefore, it decays isotropically. For this reason it can be best seen just in the above angular range since it appears on the level of small "non-resonant" cross section.

Fig. 4 shows pion counts as a function of the beam momentum determined after analyzing

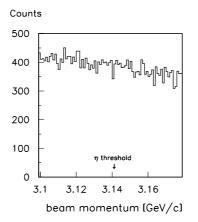


Fig. 4. Counting rate of the  $dp \rightarrow {}^{3}\text{He}\pi^{0}$  production at the forward angles ( $\Theta_{d-\pi}^{CM} < 90^{\circ}$ ) as a function of the beam momentum.

about 60% of the collected data. Except of statistical fluctuations no structure can be seen in this curve. This can not be treated, however, as a proof of non existence of the  ${}^{3}\text{He} - \eta$  bound state since simple estimations lead to the conclusion that the signal from decays of such state can be too week to be seen in the present experiment. Assuming namely, that the cross sections for the  ${}^{3}\text{He} - \eta$  bound state formation are of the same order as the  $dp \rightarrow {}^{3}\text{He} \eta$  cross sections near threshold (0.4  $\mu$ b), the decay probability of the  ${}^{3}\text{He} - \eta$  bound state in the  ${}^{3}\text{He} \eta - {}^{3}\text{He} \eta$  cross sections near threshold (0.4  $\mu$ b), the decay probability of the  ${}^{3}\text{He} - \eta$  bound state in the  ${}^{3}\text{He} \eta^{0}$  channel is 0.01 and taking into account that the acceptance of COSY-11 facility for measuring  $dp \rightarrow {}^{3}\text{He} \eta^{0}$  channel at the forward angles is equal to 0.05, then one expects a signal of only 5 counts per beam momentum bin of 1 MeV/c appearing on the observed level of 400 counts originating from non-resonant background (see Fig. 4). We assumed relatively small decay probability in the  ${}^{3}\text{He} - \pi^{0}$  channel (0.01) since one can expect that the decays of the  ${}^{3}\text{He} - \eta$  bound state will be dominated by two body processes of conversion of  $\eta$  mesons on a proton or a neutron inside the  ${}^{3}\text{He}$  nucleus leading to production of nucleon and pion pair emitted back-to-back. Therefore, one can expect, that  $dp \rightarrow dp \pi^{0}$  process should be more sensitive for studying existence of  ${}^{3}\text{He} - \eta$  bound state. Analysis of this channel is in progress.

#### 4 Threshold excitation curve

Data collected in the present experiment has been also used to investigate the cusp effect observed at SATURNE in the threshold excitation curve for the process  $dp \rightarrow {}^{3}\text{He} X$  [18]. This cusp was visible at the  $\eta$  threshold and to the best of our knowledge there were no other experimental attempts to confirm it. As suggested by Wilkin [27] it can be caused by an interference between an intermediate state including the  $\eta$  meson and the non-resonant background corresponding to the multi-pion production. In the SATURNE experiment the  ${}^{3}\text{He}$  ejectiles were measured with the SPES IV spectrometer which was set in such a way that it registered the  ${}^{3}\text{He}$  which was approximately at rest in the CM frame. The longitudinal (transverse) CM momentum spread

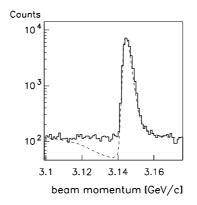


Fig. 5. Threshold excitation curve for the  $dp \rightarrow {}^{3}\text{He }X$  reaction measured in the neighborhood of the  $\eta$  threshold (solid line) and expectation of the shape of this curve with the cusp structure expected from Ref. [18] (dashed line).

of the <sup>3</sup>He was equal to  $\pm 35$  MeV/c ( $\pm 10$  MeV/c) and was fixed by the momentum (angular) acceptance of the spectrometer. The corresponding acceptance in the missing mass  $m_X$  was  $\Delta m_X \approx 1 \text{ MeV/c}^2$  and it covered the range of the highest produced masses at a given beam momentum. The threshold excitation curve was determined by scanning different masses  $m_X$ by varying the beam momentum and adjusting the setting of the spectrometer in such a way that only the <sup>3</sup>He associated with the maximum missing masses were registered. Since the COSY-11 momentum and angular acceptance is much larger than one of the SPES IV spectrometer, the limitation on the CM momenta of <sup>3</sup>He was realized by means of corresponding cuts during the data analysis. For this we determined counts in the missing mass range  $(m_{max} - \Delta m, m_{max})$ where  $m_{max}$  is the maximum kinematically allowed missing mass at a given beam momentum and  $\Delta m$  is the width of a bin in the missing mass used for the scan. In order to reproduce the conditions of the SPES IV we took  $\Delta m = 1 \text{ MeV/c}^2$ . These counts are shown in Fig. 5 with a solid line as a function of the beam momentum. The peak in the middle of the spectrum is associated with opening of the  $dp \rightarrow {}^{3}\text{He}\eta$  channel. The dashed line in Fig.5 represents the expected threshold excitation curve showing qualitatively the shape of the cusp structure which we were looking for. Contrary to the SATURNE result with the cusp amplitude reaching about 50% of the non-resonant background we see no cusp near the  $\eta$  threshold.

# 5 Summary and outlook

We performed measurements of the  $dp \rightarrow {}^{3}\text{He} X$ ,  $X = \pi^{0}$ ,  $\eta$  reactions near the  $\eta$  threshold using a slowly ramped deuteron beam of the COSY-Jülich synchrotron. Determination of the total and differential cross sections for the  $dp \rightarrow {}^{3}\text{He} \eta$  channel for the excess energies in the range from threshold up to Q = 9.0 MeV is in progress. The excitation curve for pion production in the reaction  $dp \rightarrow {}^{3}\text{He} \pi^{0}$  shows no structure originating from decays of a possible  ${}^{3}\text{He} - \eta$ bound state. This can be explained e.g. by a small decay probability of  ${}^{3}\text{He} - \eta$  bound state in the  ${}^{3}\text{He} \pi^{0}$  channel. We measured also the threshold excitation curve for the  $dp \rightarrow {}^{3}\text{He} X$  process, however, contrary to the SATURNE results, we observe no cusp near the  $\eta$  threshold. We consider to extend the present experiment on the reactions induced by a deuteron beam on a deuteron target. The primary goal of these measurements is a search for the <sup>4</sup>He –  $\eta$  bound state via a measurement of the excitation function for the  $dd \rightarrow {}^{3}\text{He}p\pi^{-}$  reaction where the outgoing  $p - \pi^{-}$  pair originates from the conversion of the  $\eta$  meson on a neutron inside the <sup>4</sup>He nucleus and the <sup>3</sup>He ejectile is an "observer".

Acknowledgement: We acknowledge the support of the European Community-Research Infrastructure Activity under the FP6 "Structuring the European Research Area" programme (Hadron-Physics, contract number RII3-CT-2004-506078), of the FFE grants (41266606 and 41266654) from the Research Centre Jülich, of the DAAD Exchange Programme (PPP-Polen), of the Polish State Committe for Sci. Res. (grant No. PB1060/P03/2004/26), and of the RII3/CT/2004/506078 - Hadron Physics-Activity -N4:EtaMesonNet.

#### References

- [1] Q. Haider, L. C. Liu: Phys. Lett. B 172 (1986) 257
- [2] G. E. Brown, M. Rho: Phys. Rep. 269 (1996) 333
- [3] H. Kim, D. Jido, M. Oka: Nucl. Phys. A 640 (1998) 77
- [4] L. C. Liu, Q. Haider: Phys. Rev. C 34 (1986) 1845
- [5] S. Wycech, A. M. Green, J. A. Niskanen: Phys. Rev. C 52 (1995) 544
- [6] S. A. Rakityansky et al.: Phys. Lett. B 359 (1995) 33
- [7] A. Fix, H. Arenhövel: Phys. Rev. C 66 (2002) 024002
- [8] O. A. Yakubovsky: Sov. J. Nucl. Phys. 5 (1967) 937
- [9] M. Pfeiffer et al.: Phys. Rev. Lett. 92 (2004) 252001
- [10] C. Hanhart: e-Print Archive: hep-ph/0408204
- [11] C. Wilkin: Phys. Rev. C 47 (1993) R938
- [12] A. Sibirtsev et al.: Eur. Phys. J. A 22 (2004) 495
- [13] H.-H. Adam: Int. J. Mod. Phys. A 20 (2005) 643
- [14] R. Bilger et al.: Phys. Rev. C 65 (2002) 44608
- [15] J. Berger et al.: Phys. Rev. Lett. 61 (1988) 919
- [16] B. Mayer et al.: Phys. Rev. C 53 (1996) 2068
- [17] M. Betigeri et al.: Phys. Lett. B 472 (2000) 267
- [18] F. Plouin: Production and Decay of Light Mesons, ed. by P. Fleury; World Scientific, Singapore 1988, p. 114
- [19] D. Prashun et al.: Nucl. Instr. and Meth. A 441 (2000) 167
- [20] H. Dombrowski et al.: Nucl. Instr. and Meth. A 386 (1997) 288
- [21] S. Brauksiepe et al.: Nucl. Instr. and Meth. A 376 (1996) 397
- [22] J. Smyrski et al.: Nucl. Instr. and Meth. A 541 (2005) 574
- [23] J. Smyrski et al.: Phys. Lett. B 474 (2000) 182
- [24] P. Moskal et al.: Phys. Rev. Lett. 80 (1998) 3202
- [25] P. Moskal et al.: Nucl. Instr. and Meth. A 466 (2001) 448
- [26] B. H. Silverman et al.: Nucl. Phys. A 444 (1985) 621
- [27] C. Wilkin: Production and Decay of Light Mesons, Ed. P. Fleury; World Scientific, Singapore 1988, p. 187